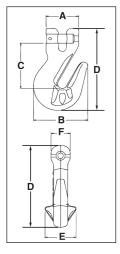


A -1338 Cradle Grab Hook

- Forged Alloy Steel Quenched and Tempered.
- Innovative cradle design allows for 100% efficiency of Grade 100 chain
- Individually Proof Tested to 2-1/2 times the Working Load Limit with certification
- Each hook has a Product Identification Code (PIC) for material traceabilit, along with the size and the name Crosby.
- Suitable for use with Grade 100 and Grade 80 chain.
- The use of A-1338 Cradle Grab Hook will allow 100 percent of the chain sling capacity. When used to hook back to chain leg to form a choker, the angle of the choke must be 120 degrees or greater. When used as a chain shortener, minimize twist of chain and ensure chain is fully engaged in hook.
- Fatigue rated at 1-1/2 times the Working Load Limit at 20,000 cycles.
- "Look for the Platinum Color Crosby Grade 100 Alloy Products."



L-1338 Cradle Grab Hook













## A/L-1338 Cradle Grab Hook

Chair	Chain Size	Working Load Limit (t)*	A-1338 Stock No.	L-1338 Stock No.	Weight Each (kg)			S-4338				
(in)						Α	В	C	D	E	F	Replacement Latch Kit Stock No.
1/4	7	2.0	1049417	1049480	.45	43.7	64.5	55.9	98.5	38.1	22.4	1048426
5/16	8	2.6	1049426	1049489	.45	43.7	64.5	55.4	98.5	38.1	22.4	1048426
3/8	10	4.0	1049435	1049498	.82	47.0	78.5	65.5	119	46.5	27.7	1048435
1/2	13	6.8	1049444	1049507	1.78	60.7	97.3	83.3	149	57.2	36.1	1048444
5/8	16	10.3	1049453	1049516	3.18	67.8	115	97.8	179	74.5	44.5	1048453

<sup>\*</sup> Ultimate Load is 4 times the Working Load Limit.

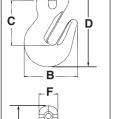


A -1358 Grab Hook

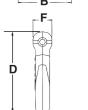
- Forged Alloy Steel Quenched and Tempered.
- Individually Proof Tested to 2-1/2 times the Working Load Limit with certification
- Each hook has a Product Identification Code (PIC) for material traceabilit, along with the size and the name Crosby.
- Suitable for use with Grade 100 and Grade 80 chain.
- Fatigue rated at 1-1/2 times the Working Load Limit at 20,000 cycles.
- "Look for the Platinum Color Crosby Grade 100 Alloy Products."



Grab Hook















## A/L-1358 Grab Hook -

Chain Size		Working Load	A-1358 L-1358 Weight (mm)							S-4338 Replacement	
(in)	(mm)	Limit (t)*	Stock No.	Stock No.	Each (kg)	Α	В	С	D	F	Latch Kit Stock No.
1/4	7	2.0	1049610	1049605	.45	43.7	64.5	55.9	98.5	22.4	1048426
5/16	8	2.6	1049629	1049614	.45	43.7	64.5	55.4	98.5	22.4	1048426
3/8	10	4.0	1049638	1049623	.82	47.0	78.5	65.5	119	27.7	1048435
1/2	13	6.8	1049647	1049634	1.78	60.7	97.3	83.3	149	36.1	1048444
5/8	16	10.3	1049656	1049643	3.18	67.8	115	97.8	179	44.5	1048453

Ultimate Load is 4 times the Working Load Limit.

